IMPROVEMENT STRUCTURAL AND DIELECTRIC PROPERTIES OF PS/SiC/Sb2O3 NANOSTRUCTURES FOR NANOELECTRONICS DEVICES[†]

Nawras Karim Al-Sharifi§, ©Majeed Ali Habeeb*

University of Babylon, College of Education for Pure Sciences, Department of Physics, Iraq §e-mail: Nkareem769@gmail.com *Corresponding Author e-amil: pure.majeed.ali@uobabylon.edu.iq Received March 29, 20223; revised May 14, 2023; accepted May 15, 2023

In the current study, the PS/SiC/Sb₂O₃ nanocomposites have been prepared by using solution casting method with different concentrations of SiC/Sb₂O₃ nanoparticles (0,2,4,6,8) % wt. The structural and dielectric properties of (PS/SiC/Sb₂O₃) nanocomposites have been investigated. Full emission scanning electron microscope (FE-SEM) used to study the surface of nanocomposite. FE-SEM confirmed that good distribution of SiC and Sb₂O₃ NPs into the polymer matrix. Optical microscope (OM) was tested the morphological of nanocomposite that proven that the polystyrene is exceptionally miscible, as seen by its finer form and smooth, homogeneous surface, while the additive concentration SiC and Sb₂O₃ NPs are well distributed on the surface of the polymer nanocomposite films. Fourier transformation spectroscopy (FTIR) was examining the structural of nanocomposite and give the information of the vibration of molecules. From FTIR, the additive SiC and Sb₂O₃ NPs caused interaction with polymer matrix. FTIR proven that there is physical interactions between polystyrene and SiC and Sb₂O₃ NPs. According to AC electrical properties, dielectric constant and dielectric loss of the NCs reduce with increasing the frequency of the applied electric field and increased with increasing concentration of SiC/Sb₂O₃ nanoparticles, while AC electrical conductivity increased with increasing frequency and concentration of SiC/Sb₂O₃ NPs. The results of structural and electrical characteristics show that the PS/SiC/Sb₂O₃ nanocomposites may be used for various electronics devices.

Keywords: Nanocomposites; Polystyrene; SiC and Sb₂O₃ Nanoparticles; AC electrical properties

PACS: 77.22.-d, 77.84.Lf, 77.22Ch

1. INTRODUCTION

The nanocomposite material, which is made from non-metallic, metallic, and polymeric materials using a particular procedure, has the unique advantage of keeping key qualities that can be employed to resolve flaws and exhibit some novel properties. This variety of substance is a multistage cross of matrices and reinforcing substance. In contrast to the polymeric matrix, which is a phase separation made up of metallic, inorganic non-metallic, and polymer matrix materials, the reinforcement is a continuous phase that typically comprises of fibrous materials like glass fiber, organic fiber, and so on [1,2]. In comparison to the different phases, nanocomposite exhibits improved thermal, mechanical, electrical, and optical properties. It is a multiphase material that consists of the matrix phase and the contributing to better [2]. Nanocomposites have a wide range of possible uses because of how adaptable they are. The immediate result of the nanometer-sized particles put into nanocomposites as contrasted to typical scaled composites is their smaller size. Additionally, the connection of the nanoparticle with the polymer network sections as well as the role of the interfacial region between the nanoparticles and the polymer matrices are significant. The volume percentage of this contact area is high due to the high surface - to - volume of the nanoparticles [3,4]. Due to its expected remarkable thermal, optical, electrical, and antibacterial capabilities, polymerbased nanocomposites have received a lot of attention. Inorganic materials are favored because of their great thermal stability, good electrical characteristics, and high refractive index. However, research has indicated that inorganic nanoparticles cannot effectively serve a variety of industrial device applications due to a number of limitations [5, 6]. One of the extensively utilized plastics is polystyrene, which is produced at a rate of several million tons annually. Although polystyrene could be clear by nature, it can also be colored with colorants. Among the many uses for polystyrene are the following: It is employed in the manufacture of toys, refrigerator, and furniture, among other things. Additionally, polystyrene is used in the manufacture of radio knobs, clear plastic drinking cups, and a majority of the molded components found inside automobiles. Toys, hair dryers, televisions, and kitchen equipment all use polystyrene. It serves as a cushioning agent and is used in packing. About 70% of polystyrene is used in building and construction, 25% is used in packaging and 5% is utilized for other purposes [7,8]. High stability and colorless or white crystals are how polystyrene is described. It has a solubility of 730 g/L in water, making it easily soluble. PS dissolves in acidic water. Its symmetric structure, O-O bond distance of 1.497, and bond energy of 140 kJ/mol are all positive [9,10]. A non-oxide substance is silicon carbide (SiC). Semiconductor ceramic material has a variety of exceptional qualities, including great oxidation resistance, high thermal conductivity, reaction passivity for acids and melts, and thermal stability Microwave dielectrics and power energy storage materials extensively utilize this material due to its stress resilience and extraordinarily high toughness. Sic nanoparticles, however, are incredibly easy to make. impact the physicochemical characteristics of the composites as they aggregate. As a result, excellent results are achievable. Sic nanoparticles that have been surface modified increase composite performance [11,12]. A semiconducting substance with outstanding chemical stability in flame retardance and strong photocatalytic performance is antimony trioxide (Sb₂O₃). The creation of Sb₂O₃ films and the study of their new properties have received most of the attention thus far.

[†] Cite as: N.K. Al-Sharifi, and M.A. Habeeb, East Eur. J. Phys. 2, 341 (2023), https://doi.org/10.26565/2312-4334-2023-2-40 © N.K. Al-Sharifi, M.A. Habeeb, 2023

Contrarily, it is anticipated that low-dimensional Sb₂O₃ nanoparticles, nanowires, nanotubes, and nanoribbons will each have distinctive features. Because many of the features of material at the nanoscale are known to be dependent on their form, carefully orchestrating the synthesis of desirable nanomaterial morphologies is essential. Despite significant research, it is still challenging for researchers to effectively and controllably synthesis a predefined material shape [13,14].

2. EXPERIMENTAL PART

(PS/SiC/Sb₂O₃) nanocomposites were created by dissolving 1gm of polystyrene (PS) in 30 ml of chloroform and mixing the polymers for 30 minutes by using magnetic stirrer at room temperature to achieve a more homogeneous solution, silicon carbide (SiC) and tertiary antimony oxide (Sb₂O₃) nanoparticales were added to the polystyrene in various concentrations (0, 2, 4, 6 and 8) wt. %. The structural characteristics of (PS/SiC/Sb₂O₃) nanocomposites examined by (FE-SEM) analyses were performed using a Hitachi SU6600 variable pressure, optical microscope (OM) provided by Olympus (Top View, type Nikon-73346) and Fourier Transformation Infrared Spectroscopy (FTIR) (Bruker company type vertex-70, German origin) with range wavenumber (500-4000) cm⁻¹. The dielectric characteristics were studied at range (f=100 Hz to 5×10^6 Hz) by LCR meter (HIOKI 3532-50 LCR HI TESTER). The dielectric constant ($\hat{\epsilon}$) is given by [15]:

$$\dot{\varepsilon} = \frac{c_p}{c_o},$$
(1)

Where, Cp is capacitance and Co is a vacuum capacitance

Dielectric loss (ε'') is calculated by [16]

$$\varepsilon'' = \dot{\varepsilon}D,\tag{2}$$

Where, D is displacement

The A. C electrical conductivity is determind by [17]

$$\sigma_{AC} = \omega \dot{\varepsilon} \, \varepsilon_0 \tag{3}$$

nanoparticles, (E) 8 wt.% SiC/ Sb₂O₃

nanoparticles

Where, w is the angular frequency.

3. RESULTS AND DISCUSSION

Full emission scanning electron microscope (FE-SEM) is used to study the morphological of (PS/SiC/Sb₂O₃) nanocomposites. Fig. (1) illustration of (FE-SEM) images of pure polystyrene and (PS/SiC/Sb₂O₃) nanocomposites with various concentration 2, 4, 6 and 8 wt.% of SiC and Sb₂O₃ NPs with a magnification 50 KX and scale 200 nm. In the image (A), the surface of polymer is homogenous this indicates a good method for prepared film. In image (B, C, and D) which explain the increasing concentration of SiC and Sb₂O₃ NPs, the distribution uniform and homogenous inside the polymer matrix while in image E, the grain aggregates as nonuniform clusters, which may be attributed to the nature of the SiC and Sb₂O₃ NPs [18,19]. In nanocomposites, the number of groups or fragments that are spread out on the upper surface rises as the concentration of SiC/Sb₂O₃ nanoparticles.

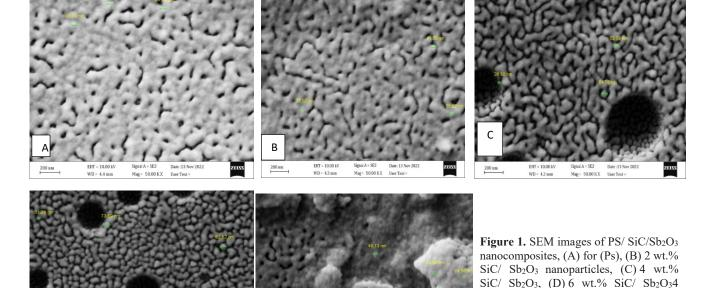
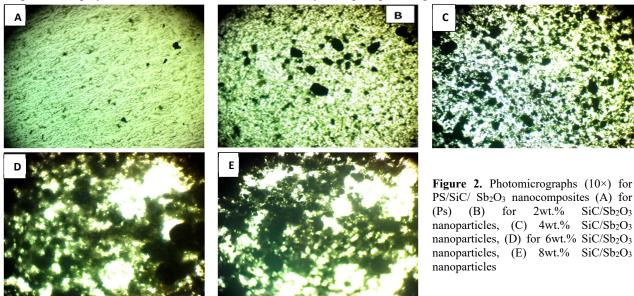
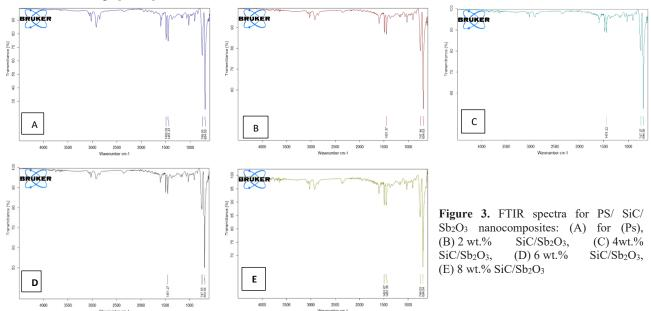


Fig. (2) shows optical microscope images of PS/SiC/Sb₂O₃ nanocomposites with and without different concentrations of SiC and Sb₂O₃ NPs at magnification power (10X). In portrait A, polystyrene (Ps) is exceptionally miscible, as seen by its finer form and smooth, homogeneous surface, while in portraits B, C, D and E, it can be seen, that SiC and Sb₂O₃ NPs are well distributed on the surface of the polymer. From these images, the SiC and Sb₂O₃ NPs formed a clusters in the form of chains that extended along the surface of the films, attributed to the novel property in SiC and Sb₂O₃ NPs [20,21], other than charge transport within polymer matrices, which also was enhanced by raising the percentages of SiC and Sb₂O₃ NPs.



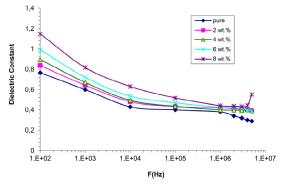
FTIR spectra of (Ps/SiC/Sb₂O₃) nanocomposites in the range (500-4000) cm⁻¹ are shown in Figure (3). The absorption band of pure Ps in image (A) at 2980 cm⁻¹ corresponding to the C-H stretching vibrations in the main chain and in aromatic rings [22,23].



The bands (1492.02 cm⁻¹ and 1451.41 cm⁻¹) attributed to the C-H stretching vibrations [24,25] while the bands (748.55 cm⁻¹ 694.93 cm⁻¹ corresponding to the C-H out phase bend [26]. The spectral of polystyrene with additive different concentration of SiC and Sb₂O₃ NPs in images B, C, D and E respectively. In image B where the additive 2 wt.% from SiC and Sb₂O₃ NPs caused shift to low wavenumber in some bands and intensities at (1451.37, 747.45, 694.43) cm⁻¹ but bands 1492.02 cm⁻¹ and 2980 cm⁻¹ there is not affected on this band. The image C which additive concentration of 4 wt.% from SiC and Sb₂O₃ NPs, the bands (1451.22, 747.37 cm⁻¹, 694.68) cm⁻¹ was shifted to low wavenumber and the band 1492.02 cm⁻¹ and 2980 cm¹ there is not influenced. The bands (1451.27, 747.55 cm⁻¹, 694.64) cm⁻¹ in image D where additive 6wt.% from NPs, caused shift to low wavenumber while in the other hand, the band 1492.02 cm⁻¹ and 2980 cm⁻¹ there is not change. From the additive concentration 8wt.% from NPs in image E, the band (1491.67, 694.64) cm⁻¹ caused change to low wave number, while the band 748.03 cm⁻¹ caused change to high wave number but the band 1451.37 cm⁻¹ and 2980 cm⁻¹ there is not affected. The FTIR proven that there are no chemical interactions between polystyrene and SiC and Sb₂O₃ NPs.

Equation (1) was used to calculate the dielectric constant (έ) of PS/SiC/Sb₂O₃ nanocomposites. The variation of the dielectric constant with frequency is shown in Fig. 4. As can be observed, the dielectric constant values drop with increasing applied frequency, which leads to a reduction in the space charge to total polarization ratio. At low frequencies, space charge polarization is the most significant type of polarization, and as frequency rises, its significance decreases. As the electric field frequency rises, different kinds of polarizations take place, and the dielectric constant values for all samples of Ps/SiC/Sb₂O₃ drop. Ionic polarization responds to variations in field frequency in a slightly different manner than electronic polarization because an ion has a larger mass than an electron [27-29].

The dielectric constant for (PS/SiC/Sb₂O₃) NCs at 100Hz variation with concentrations as shown in Fig. 5. As the percentage of SiC and Sb₂O₃ NPs rise, the dielectric constant of nanocomposites also rises. Interfacial polarization, a process that occurs when two surfaces within NCs are separated by an alternating electric field and causes a rise in charge carriers, could be used to explain this activity [30-33].



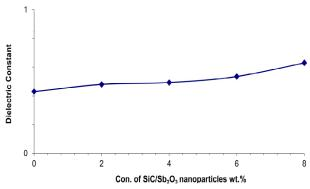
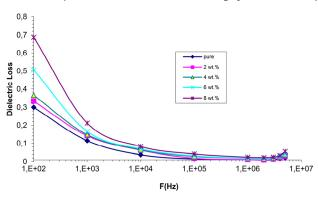


Figure 4. Dielectric constant of PS/SiC/Sb₂O₃ nanocomposites varies with frequency

Figure 5. Difference of dielectric constant with concentration of (PS/SiC/Sb₂O₃)

Equation (2) was used to calculate the dielectric loss (ε") of nanocomposites. Fig. 6 shows the dielectric loss of PS/SiC/Sb₂O₃ nanocomposites with frequency. From this figure it can be seen the dielectric loss is high at lower applied frequencies, but decreases with increasing applied frequencies. This can be attributed to the actuality that as the frequency rises, the space charge polarization contribution decreases [34-37].

The relationship between SiC and Sb₂O₃ NPs concentration and dielectric loss (ϵ ") is shown in Fig. 7. As the concentration of NPs rises, the dielectric loss of PS/SiC/Sb₂O₃ NCs also rises, which is related to an increase in charge carriers [38,39].



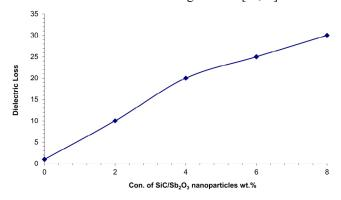


Figure 6. Dielectric loss variation with frequency for (PS/SiC/Sb₂O₃) nanocomposites

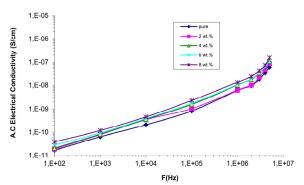
Fig. (7) Difference of dielectric loss for PS/ Sic/Sb₂O₃ NCs with different concentrations of Sic/Sb₂O₃ NPs

The A.C electrical conductivity was calculated from equation (3). Fig. (8) Shows the variation in electrical conductivity of PS/SiC/Sb₂O₃ NCs with frequency. This figure demonstrates that electrical conductivity significantly rises with frequency, which is caused by space charge polarization, which happens at low frequencies, and the hopping process, which causes charge carriers to move. The increase in electrical conductivity is only moderate at high frequencies due to electronic polarization and charge carriers that move through hopping [40, 41].

Table 1. Values of the dielectric constant, dielectric loss and AC electrical conductivity at 100Hz of (PS/SiC/Sb₂O₃) nanocomposites

Con.(wt.)%	Dielectric	Dielectric	AC electrical
	constant	loss	conductivity(S/cm)
0	0.43	1	2.08E-10
2	0.479	10	3.47E-10
4	0.492	20	3.56E-10
6	0.534	25	3.86E-10
8	0.63	30	4.56E-10

Fig. 9. shows influence of SiC and Sb₂O₃ NPs on the A.C electrical conductivity of PS/SiC/Sb₂O₃ NCs at 100 Hz. The A.C. electrical conductivity of NCs rises as SiC and Sb₂O₃ NPs concentration rises. Due to the composition of the dopant nanoparticles, there are more charge carriers, which reduces the NCs resistance and boosts electrical conductivity [42,43]. Table (1) shows the values of dielectric constant, dielectric loss and A.C electrical conductivity at 100 Hz.



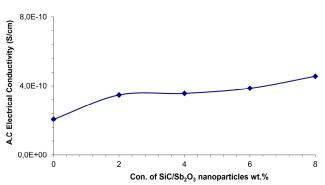


Figure 8. Difference of A.C electrical conductivity with frequency for PS/SiC/Sb₂O₃ NCs

Figure 9. Difference of A.C electrical conductivity with (Sic/Sb₂O₃) NPs for (PS/SiC/Sb₂O₃) NCs

4. CONCLUSSION

In this work, the solution casting technique was used to prepare (PS/SiC/Sb₂O₃) NCs films. The surface morphology of the (PS/SiC/Sb₂O₃) nanocomposites films is shown by scanning electron microscopy (FE-SEM) confirmed that the good distribution of the SiC and Sb₂O₃ NPs into the polymer polystyrene matrix. The optical microscope (OM) proven the morphological of nanocomposite that confirmed that the polystyrene is exceptionally miscible, as seen by its finer form and smooth, homogeneous surface, while the additive concentration SiC and Sb₂O₃ NPs are well distributed on the surface of the polymer blend films. The Fourier transformation spectroscopy (FTIR) confirmed the additive SiC and Sb₂O₃ NPs caused physical interaction with polymer matrix. The dielectric constant and dielectric loss of PS/SiC/Sb₂O₃ decreased with increasing of frequency and increased with increasing concentration of SiC/Sb₂O₃ nanoparticles. The A.C. electrical conductivity of Ps/SiC/Sb₂O₃ NCs increase with increasing of frequency and concentration of SiC/Sb₂O₃ nanoparticles. These characteristics can be applied to films in a variety of electrical applications.

ORCID IDs

Majeed Ali Habeeb, https://orcid.org/0000-0001-5064-2835

REFERENCES

- [1] E. Omanović-Mikličanin, A. Badnjević, A. Kazlagić, and M. Hajlovac, "Nanocomposites: a brief review," Health Technol. (Berl)., 10(1), 51-59 (2020). https://doi.org/10.1007/s12553-019-00380-x
- [2] M.A. Habeeb, "Effect of rate of deposition on the optical parameters of GaAs films," European Journal of Scientific Research, 57 (3), 478-484 (2011)
- [3] G. Sahu, M. Das, M. Yadav, B.P. Sahoo, and J. Tripathy, "Dielectric relaxation behavior of silver nanoparticles and graphene oxide embedded poly(vinyl alcohol) nanocomposite film: An effect of ionic liquid and temperature," Polymers (Basel), 12(2), 1-16 (2020). https://doi.org/10.3390/polym12020374
- [4] M.A. Habeeb, and W.K. Kadhim, "Study the optical properties of (PVA-PVAC-Ti) nanocomposites," Journal of Engineering and Applied Sciences, 9 (4), 109-113(2014). https://doi.org/10.36478/jeasci.2014.109.113
- [5] A.H. Hadi, M.A. Habeeb, "Effect of CdS nanoparticles on the optical properties of (PVA-PVP) blends," Journal of Mechanical Engineering Research an Developments, **44** (3), 265-274 (2021). https://jmerd.net/03-2021-265-274/
- [6] P.H.C. Camargo, K.G. Satyanarayana, and F. Wypych, "Nanocomposites: Synthesis, structure, properties and new application opportunities," Mater. Res. 12(1), 1-39 (2009). https://doi.org/10.1590/S1516-14392009000100002
- [7] S.M. Mahdi, M.A. Habeeb, "Synthesis and augmented optical characteristics of PEO-PVA-SrTiO3-NiO hybrid nanocomposites for optoelectronics and antibacterial applications," Optical and Quantum Electronics, **54** (12), 854 (2022). https://doi.org/10.1007/s11082-022-04267-6
- [8] A.A. Bani-Salameh, A.A. Ahmad, A.M. Alsaad, I.A. Qattan, and I.A. Aljarrah, "Synthesis, optical, chemical and thermal characterizations of PMMA-PS/CeO₂ nanoparticles thin film," Polymers (Basel). 13(7), (2021). https://doi.org/10.3390/polym13071158
- [9] S.M. Mahdi, M.A. Habeeb, "Low-cost piezoelectric sensors and gamma ray attenuation fabricated from novel polymeric nanocomposites," AIMS Materials Science, 10 (2), 288–300 (2023). https://doi.org/10.3934/matersci.2023015
- [10] M.A. Habeeb, and W.H. Rahdi, "Titanium carbide nanoparticles filled PVA-PAAm nanocomposites, structural and electrical characteristicsfor application in energy storage," Optical and Quantum Electronics, **55** (4) , 334 (2023). https://doi.org/10.1007/s11082-023-04639-6
- [11] S.K. Kumar, and R. Krishnamoorti, "Nanocomposites: Structure, phase behavior, and properties," Annu. Rev. Chem. Biomol. Eng. 1, 37-58 (2010). https://doi.org/10.1146/annurev-chembioeng-073009-100856

- [12] M.A. Habeeb, Z.S. Jaber, "Enhancement of Structural and Optical Properties of CMC/PAA Blend by Addition of Zirconium Carbide Nanoparticles for Optics and Photonics Applications," East Eur. J. Physics, **4**, 176-182 (2022). https://doi.org/10.26565/2312-4334-2022-4-18
- [13] A.H. Hadi, M.A. Habeeb, "The dielectric properties of (PVA-PVP-CdS) nanocomposites for gamma shielding applications," Journal of Physics: Conference Series, 1973(1),012063 (2021). https://doi.org/10.1088/1742-6596/1973/1/012063
- [14] M.S. Aziz, and H.M. El-Mallah, "AC Conductivity and Dielectric Properties of Polycarbonate Sheet," International Journal of Polymeric Materials, 54(12), 1157-1168 (2005).
- [15] S.M. Mahdi, M.A. Habeeb, "Fabrication and Tailored Structural and Dielectric characteristics of (SrTiO3/NiO) Nanostructure Doped (PEO/PVA) polymeric Blend for Electronics Fields," Physics and Chemistry of Solid State, **23** (4), 785-792 (2022). https://doi.org/0.15330/pcss.23.4.785-792
- [16] J. Wang, and S. Wang, "Activation of persulfate (PS) and peroxymonosulfate (PMS) and application for the degradation of emerging contaminants," Chem. Eng. J. 334, 1502-1517 (2018), https://doi.org/10.1016/j.cej.2017.11.059
- [17] M.H. Dwech, M.A. Habeeb, and A.H. Mohammed, "Fabrication and Evaluation of Optical Characteristic of (PVA-MnO2–ZrO2) Nanocomposites for Nanodevices in Optics and Photonics," Ukr. J. Phys. 67 (10), 757-762 (2022). https://doi.org/10.15407/ujpe67.10.757
- [18] S.M. Mahdi, and M.A. Habeeb, "Tailoring the structural and optical features of (PEO-PVA)/(SrTiO3-CoO) polymeric nanocomposites for optical and biological applications," Polymer Bulletin, (2023). https://doi.org/10.1007/s00289-023-04676-x
- [19] J.P. Cao, J. Zhao, X. Zhao, G.H. Hu, and Z.M. Dang, "Preparation and characterization of surface modified silicon carbide/polystyrene nanocomposites," J. Appl. Polym. Sci, 130(1), 638-644 (2013). https://doi.org/10.1002/app.39186
- [20] A.A. Mohammed, and M.A. Habeeb, "Modification and Development of the Structural, Optical and Antibacterial Characteristics of PMMA/Si3N4/TaC Nanostructures," Silicon, (2023). https://doi.org/10.1007/s12633-023-02426-2
- [21] S.M. Mahdi, M.A. Habeeb, "Evaluation of the influence of SrTiO3 and CoO nanofillers on the structural and electrical polymer blend characteristics for electronic devices," Digest Journal of Nanomaterials and Biostructures, 17(3), 941-948 (2022). https://doi.org/10.15251/DJNB.2022.173.941
- [22] C. Ye, G. Wang, M. Kong, and L. Zhang, "Controlled synthesis of Sb₂O₃ nanoparticles, nanowires, and nanoribbons," J. Nanomater. 2006, 1-5 (2006). https://doi.org/10.1155/JNM/2006/95670
- [23] N.K. Al-Sharifi, and M.A. Habeeb, "Synthesis and Exploring Structural and Optical Properties of Ternary PS/SiC/Sb2O3 Nanocomposites for Optoelectronic and Antimicrobial Applications," Silicon, (2023). https://doi.org/10.1007/s12633-023-02418-2
- [24] M.A. Habeeb, "Dielectric and optical properties of (PVAc-PEG-Ber) biocomposites," Journal of Engineering and Applied Sciences, 9 (4), 102-108 (2014). https://doi.org/10.36478/jeasci.2014.102.108
- [25] M.A. Habeeb, A. Hashim, and N. Hayder, "Structural and optical properties of novel (PS-Cr₂O₃/ZnCoFe₂O₄) nanocomposites for UV and microwave shielding," Egyptian Journal of Chemistry, **63**, 697-708 (2020). https://dx.doi.org/10.21608/ejchem.2019.12439.1774
- [26] A. De Girolamo Del Mauro, S. Galvagno, G. Nenna, R. Miscioscia, C. Minarini, and S. Portofino, "End-of-Waste SiC-Based Flexible Substrates with Tunable Electrical Properties for Electronic Applications," Langmuir, 32(41), 10497-10504 (2016). https://doi.org/10.1021/acs.langmuir.6b02716
- [27] M.A. Habeeb, and R.S. Abdul Hamza, "Novel of (biopolymer blend-MgO) nanocomposites: Fabrication and characterization for humidity sensors," Journal of Bionanoscience, 12 (3), 328-335 (2018). https://doi.org/10.1166/jbns.2018.1535
- [28] M.A. Habeeb, and R.S.A. Hamza, "Synthesis of (polymer blend –MgO) nanocomposites and studying electrical properties for piezoelectric application," Indonesian Journal of Electrical Engineering and Informatics, 6 (4), 428-435 (2018). https://doi.org/10.11591/ijeei.v6i1.511
- [29] D.K. Pradhan, R.N.P. Choudhary, and B.K. Samantaray, "Studies of dielectric relaxation and AC conductivity behavior of plasticized polymer nanocomposite electrolytes," Int. J. Electrochem. Sci. 3(5), 597-608 (2008).
- [30] M.A. Habeeb, and W.S. Mahdi, "Characterization of (CMC-PVP-Fe₂O₃) nanocomposites for gamma shielding application," International Journal of Emerging Trends in Engineering Research, 7 (9), 247-255 (2019). https://doi.org/10.30534/ijeter/2019/06792019
- [31] M.F.H. Al-Kadhemy, Z.S. Rasheed, and S.R. Salim, "Fourier transform infrared spectroscopy for irradiation coumarin doped polystyrene polymer films by alpha ray," Journal of Radiation Research and Applied Sciences, 9(3), 321-331 (2016).
- [32] Q.M. Jebur, A. Hashim, and M.A. Habeeb, "Fabrication, structural and optical properties for (Polyvinyl alcohol-polyethylene oxide iron oxide) nanocomposites," Egyptian Jour of Chemistry, **63** (2), 611-623 (2020). https://dx.doi.org/10.21608/ejchem.2019.10197.1669
- [33] R.N. Bhagat, and V.S. Sangawar, "Synthesis and Structural Properties of Polystyrene Complexed with Cadmium Sulfide," Int. J. Sci. Res. (IJSR), 6, 361-365 (2017).
- [34] A. Hashim, M.A. Habeeb, and Q.M. Jebur, "Structural, dielectric and optical properties for (Polyvinyl alcohol-polyethylene oxide manganese oxide) nanocomposites," Egyptian Journal of Chemistry, 63, 735-749 (2020). https://dx.doi.org/10.21608/ejchem.2019.14849.1901
- [35] L. Kungumadevi, R. Sathyamoorthy, and A. Subbarayan, "AC conductivity and dielectric properties of thermally evaporated PbTe thin films," Solid. State. Electron. 54(1), 58-62 (2010). https://doi.org/10.1016/j.sse.2009.09.023
- [36] M.A. Habeeb, A. Hashim, and N. Hayder, "Fabrication of (PS-Cr₂O₃/ZnCoFe₂O₄) nanocomposites and studying their dielectric and fluorescence properties for IR sensors," Egyptian Journal of Chemistry, **63**, 709-717 (2020). https://dx.doi.org/10.21608/ejchem.2019.13333.1832
- [37] Q.M. Jebur, A. Hashim, and M.A. Habeeb, "Structural, A.C electrical and optical properties of (polyvinyl alcohol-polyethylene oxide-aluminum oxide) nanocomposites for piezoelectric devices," Egyptian Journal of Chemistry, **63**, 719-734 (2020). https://dx.doi.org/10.21608/ejchem.2019.14847.1900
- [38] R. Dalven, and R. Gill, "Electrical properties of β-Ag₂Te and β-Ag₂Se from 4.2° to 300° K," J. Appl. Phys. **38**(2), 753-756 (1967). https://doi.org/10.1063/1.1709406

- [39] N. Hayder, M.A. Habeeb, and A. Hashim, Structural, optical and dielectric properties of (PS-In₂O₃/ZnCoFe₂O₄) nanocomposites," Egyptian Journal of Chemistry, **63**, 577-592 (2020). https://doi.org/10.21608/ejchem.2019.14646.1887
- [40] Y. Li, H. Porwal, Z. Huang, H. Zhang, E. Bilotti, and T. Peijs, "Enhanced Thermal and Electrical Properties of Polystyrene-Graphene Nanofibers via Electrospinning," J. Nanomater. 2016, (2016). https://doi.org/10.1155/2016/4624976
- [41] S. Jul, M. Chen, H. Zhang, and Z. Zhang, "Dielectric properties of nanosilica/low-density polyethylene composites: The surface chemistry of nanoparticles and deep traps induced nanoparticles," Journal of express Polymer Letters, 8(9), 682-691 (2014).
- [42] C. M. Mathew, K. Kesavan, and S. Rajendran, "Structural and Electrochemical Analysis of PMMA Based Gel Electrolyte Membranes," Int. J. Electrochem. 2015, 1-7 (2015). https://doi.org/10.1155/2015/494308
- [43] O. Abdullah, G.M. Jamal, D.A. Tahir, and S.R. Saeed, "Electrical Characterization of Polyester Reinforced by Carbon Black Particles," International Journal of Applied Physics and Mathematics, 1(2), 101-105 (2011).

ПОКРАЩЕННЯ СТРУКТУРНИХ І ДІЕЛЕКТРИЧНИХ ВЛАСТИВОСТЕЙ НАНОСТРУКТУР PS/SiC/Sb2O3 ДЛЯ ПРИСТРОЇВ НАНОЕЛЕКТРОНІКИ

Наврас Карім Аль-Шаріфі, Маджід Алі Хабіб

Вавилонський університет, освітній коледж чистих наук, фізичний факультет, Ірак

У поточному дослідженні нанокомпозити PS/SiC/Sb₂O₃ були виготовлені методом лиття з розчину з різними концентраціями наночастинок Sb₂O₃ (0,2,4,6,8) % мас. Досліджено структурні та діелектричні властивості нанокомпозитів (PS/SiC/ Sb₂O₃). Повний емісійний скануючий електронний мікроскоп (FE-SEM), який використовується для дослідження поверхні нанокомпозиту. FE-SEM підтвердив хороший розподіл HЧ SiC і Sb₂O₃ в полімерній матриці. Під оптичним мікроскопом (ОМ) було перевірено морфологію нанокомпозиту, що довело, що полістирол є винятково змішуваним, як видно з його більш тонкої форми та гладкої однорідної поверхні, тоді як концентрація добавок SiC та Sb₂O₃ NPs добре розподілена на поверхні полімерного плівки нанокомпозиту. Інфрачервоною Фур'є спектроскопія (FTIR) досліджено структуру нанокомпозиту та отримана інформація про коливальні властивості молекул. З FTIR додавання SiC і Sb₂O₃ NP викликало взаємодію з полімерною матрицею. За допомогою FTIR доведено, що існує фізична взаємодія між полістиролом і наночастинками SiC і Sb₂O₃. Відповідно до електричних властивостей змінного струму діелектрична проникність і діелектричні втрати НК зменшуються зі збільшенням частоти прикладеного електричного поля та збільшенням частоти та концентрації наночастинок SiC/Sb₂O₃, тоді як електропровідність змінного струму зростає зі збільшенням частоти та концентрації НЧ SiC/Sb₂O₃. Результати структурних та електропровідність змінного струму зростає зі збільшенням частоти та концентрації НЧ SiC/Sb₂O₃. Результати структурних та електропровідність змінного струму зростає зі збільшенням частоти та концентрації НЧ SiC/Sb₂O₃. Результати структурних та електронних характеристик показують, що нанокомпозити PS/SiC/Sb₂O₃ можуть бути використані для різних електронних пристроїв.

Ключові слова: нанокомпозити; полістирол; наночастинки SiC і Sb₂O₃; електричні властивості для змінного струму